

NEW YORK 477 Madison Ave New York, NY 10022 212-677-2500

SKYAD.COM

1655 Hwy A1A Advertising and Marketing Program



Table of Contents

3 INTRO

4 SOTHEBY'S AUCTION HOUSE

5 Sotheby's Magazine

6 DIGITAL

- 7 Impressions Campaign
- 12 Geofencing Event and Location
- 13 Comprehensive Digital
- 14 Google AdWords
- 17 Nob Hill Gazette
- 18 JamesEdition.com
- 20 LA Times
- 21 Ocean Home
- 22 RobbReport.com
- 24 WSJ.com

25 PRINT

- 26 The Wall Street Journal
- 28 The New York Times
- 29 The New York Times Takeover
- 30 Financial Times
- 31 Los Angeles Times Takeover
- 32 Los Angeles Times
- 33 Private Air Luxury Homes Magazine
- 34 Robb Report
- 35 San Francisco & Silicon Valley Takeover

36 SCHEDULE, PRICING & REACH

37 2024



ADVERTISING BRANDING MARKETING

National & Global Exposure 1655 Hwy A1A

SKY Advertising is excited to present to ONE Sotheby's International Realty @ a curated, multi-media marketing selection of offerings to bring ultra-high net worth buyer awareness to 1655 Hwy A1A.

Your strategic blueprint is composed of three layers: direct exposure to the Sotheby's auction house audience which includes some of the most affluent individuals on a global scale, strategic print media to cast a wide net, and digital products that are highly targeted to individuals looking for high-end living in Satellite Beach. FL.

Approaching the marketing strategy from these different directions will help us to saturate your market in the most effective way, bringing deserved recognition to this unique and exciting property.

LET'S DO GREAT THINGS TOGETHER

JANINE JONES
Executive Vice President
212-677-2714
janine@skyad.com

PAULA DAVIDSON Senior Account Executive 212-677-2671 paula@skyad.com SARA HELENI Account Executive 212-674-2402 sara@skyad.com CHLOE STEELY
Account Executive
212-677-2557
chloe@skyad.com

Sotheby's Auction House Offerings



Sotheby's Auction Magazine

SOTHEBY'S MAGAZINE

This large format magazine enriches readers with sophisticated content related to the art and real estate world. Sotheby's Magazine features editorial showcasing Sotheby's International Realty® listings.

- Distribution: 20,000
- Auction clients with \$50,000-\$5 million in transactions
- Distribution at all **70** Sotheby's offices around the world
- Distribution at Park Hyatt Hotels in 18 countries
- Distributed at high profile auction events in NY,
 London, Los Angeles and Hong Kong

FULL PAGE: \$3,640 HALF PAGE: \$1,820 QUARTER PAGE: \$910

Global







Digital Offerings



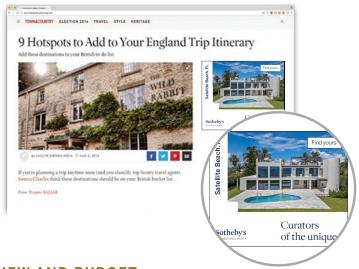
Impressions Campaign

CUSTOMIZABLE. AFFORDABLE. MEASURABLE.

The Impressions program is a customized banner advertising program with guaranteed impressions and click-throughs. With beautifully detailed property photos, your listing can be customized to showcase your property's unique selling features, allowing you to target by country, region, state, county or city and lifestyle.

Get the most out of your marketing dollars with affordable and measurable results that only a digital program can offer. Link directly to your property website, personal website or office website.

Impress locally. Impress globally.



CAMPAIGN OVERVIEW AND BUDGET

Campaign: 1655 Hwy A1AFlight Dates: November 2024

Three Month Minimum

• Impressions: 100,000 Impressions

· Clicks through to the website of your choice.

100K Impressions per two weeks: \$900 250K Impressions per month: \$1,195 500K Impressions per month: \$1,625 1 Million Impressions per month: \$2,450 100,000 Nov 2024

Impressions Program Targeting Sites

We identify the best sites to feature your property, and your ads appear only on your approved sites. The number of prominent, respected and relevant sites available is exceptional. We take care of the research to provide hand-selected and white-listed sites most relevant to your campaign.

GEO TARGETING

We identify where potential buyers are found and use the information to identify the areas to geo-target. We can target locally to globally. The New York Times

THE ECONOMIC TIMES



THE WALL STREET JOURNAL.

Bloomberg Markets

Forbes





Creative

SAMPLE BANNER ADS FOR IMPRESSIONS PROGRAM

We create and produce banner ads for your campaign that best reflect your property and company image. We assist with photo selection and editing as well as ad design and sizing.

Ad Units: 970x250, 728x90, 300x600, 300x250, or custom sizes.

BANNER PRODUCTION: \$350

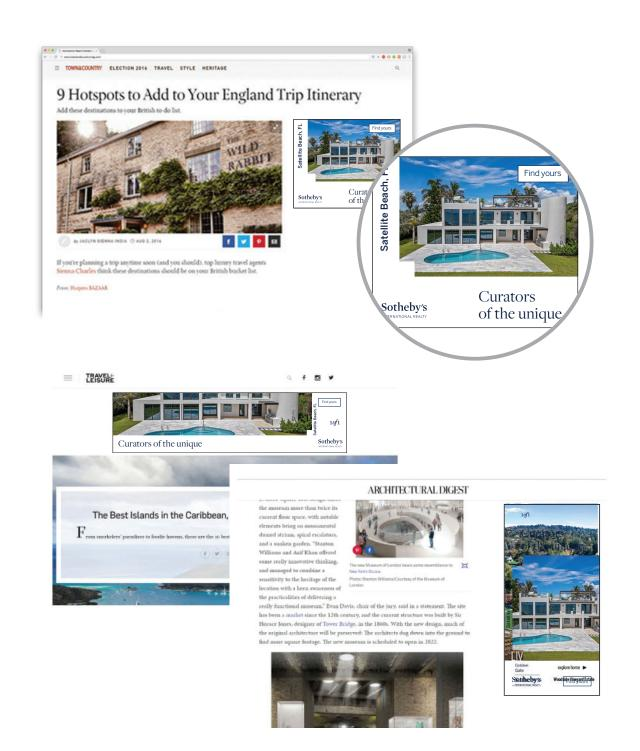








Sample
Banners For
Impressions
Programs As
They Appear
On Sites

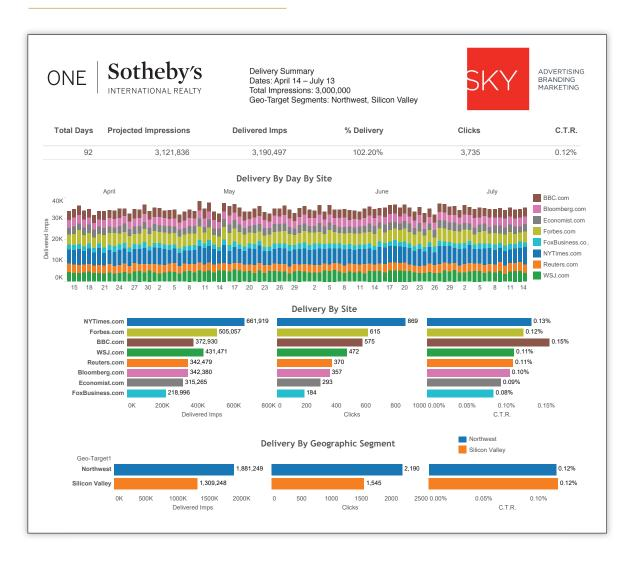


Comprehensive Reporting For Your Customized Campaign

After the launch, we give you complete and comprehensive reporting for the duration of your campaign. We can also give 30 day reports for you to evaluate the effectiveness of your targeting and to adjust it.

- We project the number of impressions (number of times the ad appears on each site) during your campaign.
- The number of impressions are broken down by number and site for the duration of the campaign.
- The delivery by site is broken down into delivered impressions, clicks, and click-through rate. This allows you to see on what sites your ads are performing well and where there needs to be improvement. With this information we are able to adjust the campaign for maximum effectiveness.

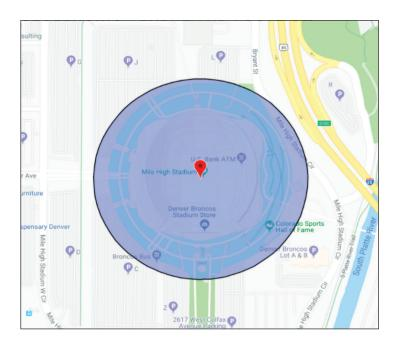
IMPRESSIONS PROGRAM SAMPLE REPORT



Digital Event Targeting

GEOFENCE REACHES YOUR AUDIENCE ON THE MOVE

- **Event targeting** Target customers who attend specified events within a specific time frame.
- Custom audiences Target customers that are within or have recently visited a specific Geo-Fenced location.



GEOFENCE SELECT LOCATIONS OR EVENTS AND THEN RETARGET THE AUDIENCE AFTER

TIER 1

- From: \$1,500
- · Up to 3 Geo-fences
- 60,000 impressions

Comprehensive Digital

SOCIAL MIRROR ADS

Social Mirror ads look like your social media display or video posts but appear on other websites and apps, linking back to the social media platform and your website, and run across all devices using our targeting strategies.

We are "mirroring" the exact look of your social post as an ad that runs on thousands of websites and apps, targeted just to the people you want to reach across all devices.

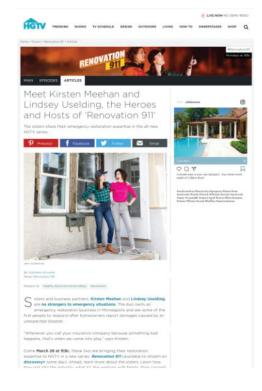
Social Mirror ads can be done with any organic or paid posts from your business account on these 8 social media platforms: Facebook, Instagram, Twitter, LinkedIn, TikTok, Pinterest, Snapchat, or YouTube.

Ads can be display, video, OTT across connected TVs or carousel.



TARGETING ABILITIES:

- Behavioral Thousands of targeting categories including demographics, on-line and off-line behaviors, and interests.
- Keywords Target a list of up to 500 keywords related to your business, and show ads on the web pages where they appear.
- A.I. Targeting Show your display or video ads to people across all devices, using machine learning to target consumers based on who is engaging with the ad.



- Retargeting Following people after they leave your website and showing them your Social Mirror ad, on other websites and apps they go to, across all devices.
- Custom Audience Matching Target people on your list of emails, addresses, or phone numbers and show them Social Mirror ads when they browse websites and apps.

PRICE: FROM \$1,500/MONTH **100.000 Impressions**

Google AdWords

With Google's online advertising program, you can reach people exactly when they're interested in the property you're selling or the real estate services you offer. Target customers who are active in your local real estate market, when they are searching and motivated to take action.

No other medium can target as effectively. Pay only when people click through to your listing or website.



CAMPAIGN SETUP, OPTIMIZATION, & MONTHLY MANAGEMENT

Which can include:

- Keyword Research
- · Keyword List Set Up
- · Campaign and Ad Group Implementation
- Monitor and Implement Urgent Search Terms/ Phrases of Client and Competitors
- Run Fresh Estimates for New Keywords
- Write/Edit Ad Copy
- Ensure Tracking is in Place
- Set Bids and Allocate/Pace Budgets
- Optimize Geotargeting, Audience Targeting, Demographics, and Ad Schedule
- · Periodical Campaign Reviews
- · Campaign Adjustments
- · Monthly Performance Reporting

\$750 CAMPAIGN SET UP STARTING AT \$850/MONTH



Google AdWords

CLIENT DASHBOARD

We provide you with a complete interactive dashboard that you can access at any time. Visualize your campaign performance with our user friendly interface that integrates data from diverse resources.



SIR ONE

Google Ads Impressions 85,229

Google Ads Clicks

Google Ads CTR

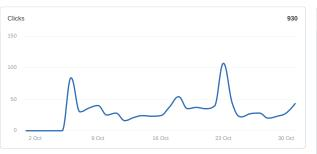
Google Ads Phone Calls

9

Average Cost-Per-Click

\$1.52

Google Ads Interaction R...





CAMPAIGN	CLICKS	COST	COST / CON	IMPRESSIONS
SKY - SMART	459	\$312.71	\$39.09	74,095
<u>SKY - PMAX</u>	290	\$359.88	\$179.94	8,209
SKY - General	75	\$278.65	\$0.00	1,432
SKY - Boulder	53	\$293.25	\$293.25	1,145
SKY - Trademark	38	\$134.26	\$134.26	259
SKY - Niwot	11	\$33.94	\$0.00	69
SKY - Longmont	4	\$19.24	\$0.00	16
SKY - Golden	0	\$0.00	\$0.00	3
SKY - Superior	0	\$0.00	\$0.00	1

Showing 50 of 89 Rows		
KEYWORD	IMPRESSIONS	CLICKS
luxury real estate agent	498	27
find the best real estate agent	425	19
"Boulder Colorado Real Estate"	388	16
"home for sale boulder"	25	13
"colorado real estate agent"	167	9
"coldwell banker real estate"	120	8
"boulder real estate agent"	69	5
"realtor boulder co"	64	5
niwot Real Estate	32	5
"boulder real estate listings"	41	5
"real estate for sale in bouder colorado"	29	4
"boulder co real estate agency"	38	4
berthoud Realtor	23	4

Cities				
CITY	CLICKS	IMPRESSIONS	AVG CPC	COST
Denver	556	66,360	\$1.00	\$554.74
Boulder	143	3,455	\$3.60	\$515.01
Thornton	24	3,126	\$1.09	\$26.26
Niwot	22	571	\$2.09	\$46.05
Longmont	19	977	\$2.49	\$47.31

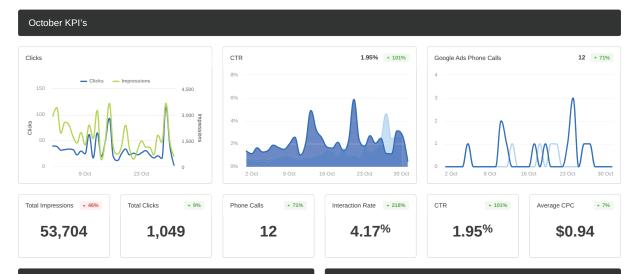
Google AdWords

MONTHLY REPORTING

Receive detailed monthly reporting to keep you up to date on your campaign metrics and engagement. View integrated data and monthly KPI's.



SIR ONE



Cities and Regions

Showing 50 of 540 Rows			
CITY	IMPRESSIONS▼	CLICKS	INTERACTIONS
Washington	30,976	497	613
Potomac	4,073	64	64
Baltimore	2,976	80	274
New York	1,535	51	51
Ashburn	1,386	39	137
Rockville	1,207	16	27
Virginia Beach	799	23	48
Richmond	413	6	46

Keywords

Showing 23 of 23 Rows							
KEYWORD	CLICKS	IMPRESSIONS	INTERACTIONS				
dc real estate	51	886	51				
luxury property for sale dc	40	114	40				
home for sale dc	19	529	19				
real estate in washington dc	6	101	6				
georgetown washington dc apar	6	56	6				
houses in georgetown dc	3	19	3				
buy house georgetown dc	2	6	2				
mclean realty	1	1	1				

Nob Hill Gazette

Nob Hill Gazette reaches the most affluent homes on the Peninsula & Silicon Valley reaching 7 of the top zip codes in the US.

- \$20,025,000 Average Net Worth
- \$2,170,000 Average Income
- 57% Percentage of Female Readers
- 41 Years Average Age

E-NEWSLETTER

ON THE MARKET

An exclusive promotional e-newsletter showcasing top residential listings with click-through to the property's own websites.

PRICE: \$500 PER LISTING

San Francisco, Peninsula, and Silicon Valley



jamesedition.com

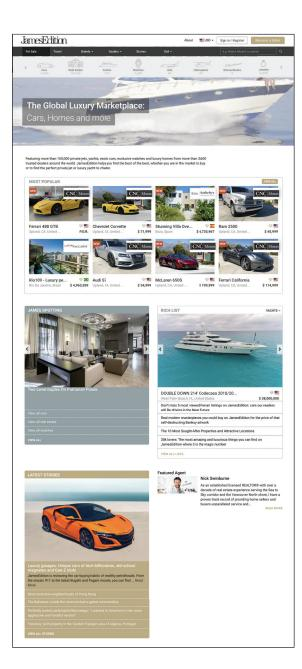
E-NEWSLETTER

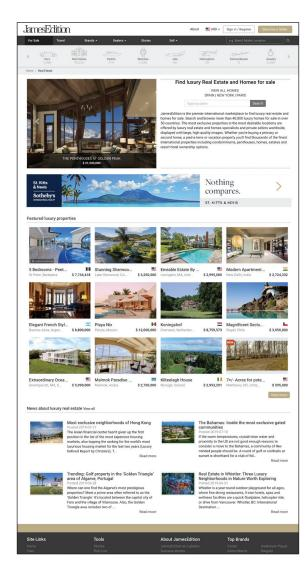
Founded in 2008, JamesEdition.com features the largest collection of luxury goods worldwide. The exquisite items curated by JamesEdition.com range from celebrity-owned luxury real estate to rare supercars. An affluent audience of 25,000 per day is browsing for the finest the globe has to offer.

With more than 10 million monthly page views from around the world, JamesEdition.com is the quintessential marketplace for ultra-high net worth individuals. With users evenly spread throughout the Americas, EMEA and Asia, JamesEdition.com is the only truly global site to market luxury.

Upgrade your listings for increased visibility to capture the attention of the UHNW.

LISTING FEATURE: \$1.500





jamesedition.com

NEW & TRENDING

FEATURED LUXURY POSITION

Founded in 2008, JamesEdition.com features the largest collection of luxury goods worldwide. The exquisite items curated by JamesEdition.com range from celebrity-owned luxury real estate to rare supercars. An affluent audience of 25,000 per day is browsing for the finest the globe has to offer.

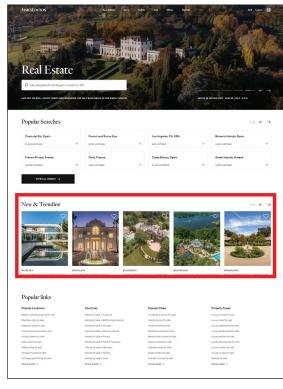
With more than 10 million monthly page views from around the world, JamesEdition.com is the quintessential marketplace for ultra-high net worth individuals With users evenly spread throughout the Americas, EMEA and Asia, JamesEdition.com is the only truly global site to market luxury.

Upgrade your listings for increased visibility to capture the attention of the UHNW.

HOME PAGE POSITION FEATURED SPOT: \$1,200

REAL ESTATE POSITION FEATURED SPOT: \$1,000





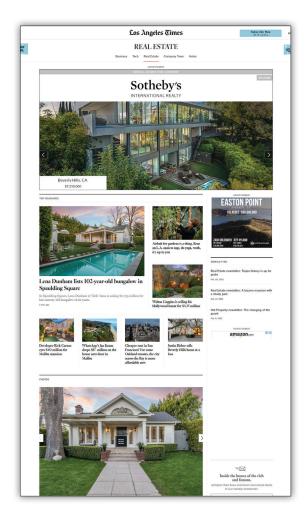
LA Times

LIGHTHOUSE FIXED POSITION HOT PROPERTY PAGE 100% SOV

Promote your property with a large banner placement on the top of the LATimes.com Real Estate, Home Page, Real Estate Content pages and ROS.

PRICE: \$325/MONTH

Maximum 30 featured properties
Included with the Hot Property Print Placement



Ocean Home

Ocean Home magazine showcases the best in luxury coastal design—from Caribbean bungalows to Malibu's modern masterpieces to Montauk's shoreline cottages to Palm Beach's Spanish Revival villas—and, in turn, celebrates the top architects, interior designers, and craftspeople creating these waterfront dream homes from coast to coast and beyond.



SOCIAL MEDIA POST

Target our dedicated friends and followers across Ocean Home social platforms. We will post your images and copy on our Facebook, Instagram and Twitter channels and leverage our brand to enhance your exposure and amplify engagement.

• 60,000+ Followers.

INSTAGRAM: \$800 PER POST FACEBOOK: \$675 PER POST

FACEBOOK/INSTAGRAM AD: \$1,400 PER MONTH



RobbReport.com

FEATURED LISTING CAROUSEL

Robb Report is the leading voice in the global luxury market. Its discerning audience around the world has a shared appreciation and desire for quality, exclusivity, artisanship, heritage, and fine design. With its fingers on the pulse of the latest superlative products and experiences that today's modern consumers seek, Robb Report is synonymous around the world with affluence, luxury, and the best of the best.

• Circulation: 107,000+

• Average Age: 43

Male / Female Ratio: 77% / 23%

• Average HHI: \$548K

Average Household Net Worth: \$3.5M

PRICE: \$1.350 PER MONTH



RobbReport.com

LUXURY PROPERTY LISTING

Robb Report is the leading voice in the global luxury market. Its discerning audience around the world has a shared appreciation and desire for quality, exclusivity, artisanship, heritage, and fine design. With its fingers on the pulse of the latest superlative products and experiences that today's modern consumers seek, Robb Report is synonymous around the world with affluence, luxury, and the best of the best.

• Circulation: 107,000+

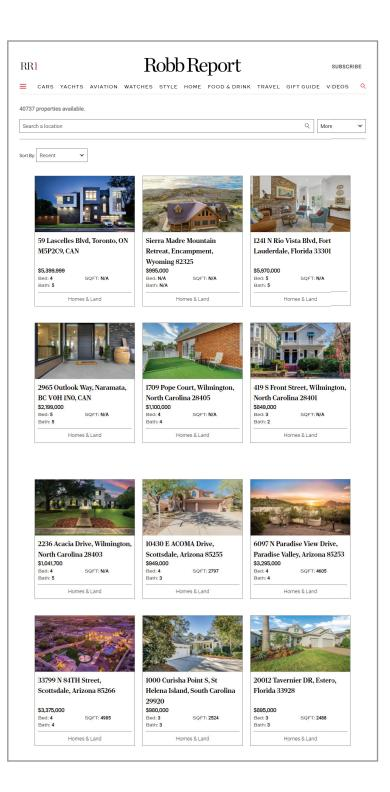
• Average Age: 43

• Male / Female Ratio: 77% / 23%

• Average HHI: \$548K

• Average Household Net Worth: \$3.5M

MANUAL 1 LISTING: \$450/MONTH



The Wall Street Journal Online (WSJ.com)

MANSION GLOBAL HOMEPAGE HERO

With 3,000,000 affluent unique visitors on Mansion Global, the Homepage Hero immediately entices readers as the first listing seen on the Mansion Global homepage. It provides premium, full-page visibility and the best opportunity for your listing to reach the most qualified buyer.

- **164,000** Unique Visitors
- 1.75% Click-Through Rate
- · 2.5% Share of Voice
- Can rotate up to 5 properties

PRICE: \$2,150/MONTH OR \$2,650 W/VIDEO

SHARED BANNER: \$650/LISTING

Shared with 5 properties





Print Offerings



The Wall Street Journal


The Wall Street Journal represents credibility and influence and continues to be the leading environment for luxury real estate clients to connect with the world's most affluent home-buying audience. With new and exciting content alignment opportunities in "Mansion" WSJ's luxury real estate section, we are able to further strengthen our brand, expand visibility and deliver our message with more resounding results than ever before.

Circulation: 644,424
E-newspaper: 194,000
Readership: 4,234,000
Male / Female: 62% / 38%
Average HHI: \$404,217

• Average age: 50

PROPERTY SPOT: \$795

Includes Bonus 30 Day Digital -Featured Property Upgrade





The Wall Street Journal

MANSION GLOBAL EXPERIENCE LUXURY

Mansion Global Experience Luxury gives agents and brokers a one-of-a-kind opportunity to showcase their exceptional properties to The Wall Street Journal's high net-worth subscribers within the most affluent zip codes and markets across the country.

- Distribution: 100,000 Wall Street Journal print subscribers of the Weekend Journal
- Top zip codes in: New York, Los Angeles, San Francisco, Chicago, Denver, Seattle, Phoenix, Boston, Dallas and Austin.

FULL PAGE: \$980/TEMPLATE \$1,985/CUSTOM





The New York Times

IN THE FRIDAY MAIN NEWS SECTION

The New York Times is widely recognized as the most influential news source for many of the world's most sophisticated and loyal readers. Today's Times is influential in more ways than ever, with sections devoted to everything from the arts and entertainment to sports and science, business and technology to dining and home design. The Main News section provides extensive coverage of the leading events and issues of the day, global and national. It features the editorial page and Op-Ed articles contributed by leaders in every field. The Main News section is the most well-read section and it sets the agenda for the most important news of the day. This is an essential environment to give your luxury properties the ultimate exposure.

• Circulation: **483,701**

Male / Female ratio: 62.2% / 37.8%Average household income: \$381,464

• Median age: **45.2**


• Over one half have liquid assets valued at \$1 million+

• Over 1 in 4 have a household net worth of \$3 million

PROPERTY SPOT, COLOR: \$760







The New York Times Takeover

Promote your brand and properties in style with this 96 page tabloid insert devoted to Sotheby's International Realty and Delivered high-net worth zip codes.

Generous, full-page ad space on heavy, bright white paper ensures an elegant presentation and shelf life.

• Circulation: 160,000

• Distribution: NYC Metro Area

FULL PAGE, COLOR: \$750

Includes Digital promotion and Digital Flipbook









Financial Times

The Financial Times showcases the finest residential properties on the market and provides sage advice to a discerning audience of high-end private owners, as well as investors, every Saturday in its stand-alone "House & Home" section. Targeting upscale readers who are passionate about home and living, this full-color supplement is the world's only weekly property and lifestyle section, which is internationally focused and globally-distributed every weekend.

• Circulation: 214,131

• Geographic distribution: Global

• Readership: 1,993,418

• Male / Female ratio: 86% / 14%

• Average household income: \$338,000

• Median age: 51

PROPERTY SPOT, COLOR: \$750

Global






Los Angeles Times Takeover

The Los Angeles Times takeover is an exclusive, full-color Sotheby's International Realty outsert that is placed on top of the Los Angeles times on select Saturdays to coincide with the weekly Hot Properties section.

- LA Times Saturday readers are over 3x more likely to own a home valued at \$2 million+ than the average adult in the market.
- 2.1MM of readers are affluent with a Median HHI of \$186K and 19% more likely to look for a new home in the next 12 months.
- 74% are business decision makers more likely to be CEOs, Presidents or VPs.
- 32% of readers are more likely to own a second home or real estate property.
- Full Page color ad using Sotheby's International Realty Design Vault template
- Western Los Angeles coverage
- Saturday Print Circulation: 56,000
- Saturday e-edition subscribers: 164,780

FULL PAGE: \$660










Los Angeles Times Hot Property And Digital Lighthouse

LOS ANGELES TIMES HOT PROPERTY

The Los Angeles Times weekly Hot Property section features the most up-to-date real estate news — including Hot Property (celebrity transactions), neighborhood spotlights, buying/selling tips, home décor and improvement trends.

- LA Times Saturday readers are over 3x more likely to own a home valued at \$2 million+ than the average adult in the market.
- 2.1MM of readers are affluent with a Median HHI of \$186K and 19% more likely to look for a new home in the next 12 months.
- 74% are business decision makers more likely to be CEOs, Presidents or VPs.
- 32% of readers are more likely to own a second home or real estate property.
- Saturday Print Circulation: **56,000**
- e-Edition subscribers: 164,780




LA TIMES DIGITAL LIGHTHOUSE

The Sotheby's International Realty LA Times Digital Lighthouse showcases 27-30 properties monthly and owns 100% SOV at the top of the LA Times Real Estate section.

· Avg Monthly Impressions: 1.7 Million

PRICE: \$425


Full color with 30 day Lighthouse Placement



Private Air Luxury Homes Magazine

Private Air Luxury Homes Magazine is published exclusively for the world's most discerning travelers. Distributed through Private Jet Terminals throughout the world, our readers include C-Level executives, royalty, heads of state, celebrities, captains of industry, and private aircraft owners; all of whom expect the highest standards of excellence.

The readers of Private Air Luxury Homes Magazine are some of the world's wealthiest individuals. They come from all over the globe and typically hove a collection of homes, an extensive portfolio, a sophisticated interest in arts and culture, as well as a passion for luxury products and travel. This world - class publication caters to their wants with a unique perspective and a genuine grasp of what interests its reader - the world's most exclusive real estate, investments, fine art, and collectibles.





DISTRIBUTION

65,000 private jet owners and guests


Readers encompass professional athletes, A-list celebrities, Fortune 500 executives, politicians, and entrepreneurs

FULL PAGE: \$1.925

includes social media & E-Newsletter

FULL PAGE IN 3 ISSUES: \$1,550 includes social media, E-Newsletter & Exclusive Estate Showcase Editorials

FULL PAGE IN 6 ISSUES: \$1,450 includes social media & E-Newsletter & Exclusive Estate Showcase Editorials



Robb Report

LUXURY PROPERTY GUIDE


As a global leader in the luxury real estate market, Robb Report showcases the best of the best. From mountain retreats to spectacular beach front properties, Robb Report shares the latest insights and analysis on the industry while highlighting designers, architects, new residences and developments.

As a global leader in the luxury real estate market, Robb Report showcases the "best-of-the-best". From mountain retreats to spectacular beach front properties, Robb Report shares the latest insights and analysis on the industry while highlighting designers, architects, and new residential developments. For its first-ever issue, Robb Report editors will design a beautifully crafted Luxury Property Guide that will accompany our signature December Philanthropy issue. This special advertising edition will allow our partners the opportunity to get in front of this affluent audience while they're exploring the newest trends and properties around the world.


- \$555K average HHI
- \$1,8MM highest total real estate value

PRICE: \$3,500 FULL PAGE - PROPERTY PORTFOLIO

Global







San Francisco & Silicon Valley Takeover

Exclusive insert in the New York Times distributed to 36,500 households in the San Francisco and Silicon Valley metro.

FULL PAGE OCTOBER: \$725









Schedule, Pricing & Reach



Proposed Schedule, Pricing & Reach 2024

PLAN 1

Media	Ad Description	October	November	December	January	Mer	lia Total	Reach
Sotheby's Auction House: Print	Au Description	October	Hovember	December	Juliaary	11100	iiu rotui	reach
Sotheby's Magazine	Quarter Page				\$ 910.00	\$	910.00	20,000
Digital								
Million Impressions*								
Impressions Blast - Two week Campaign	Digital Banner Program - 100K Impression	\$ 900.00)			\$	900.00	100,000
Impressions Blast - Two week Campaign	Targeting - Miami, NY, Canada, CA							
Google Adwords								
Google Adwords	Digital PPC program	\$ 1,600.00	\$ 850.00	\$ 850.00	ı	\$	3,300.00	
Comprehensive Digital								
Social Mirror Ads	Mirroring Social Post	\$ 1,500.00	\$ 1,500.00			\$	3,000.00	200,000
Geofencing - Event and Location								
Geofencing - Event and Location	Target specific events and locations	\$ 1,500.00)			\$	1,500.00	60,000
Nob Hill Gazette								
Nob Hill Gazette San Francisco, Peninsula and Silicon Valley	OTM On the Market E-Newsletter	\$ 500.00)			\$	500.00	6,500
JamesEdition								
New & Trending Real Estate Position	Featured Spot	\$ 1,000.00)			\$	1,000.00	750,000
E-Newsletter Featured Listing	E-Newsletter		\$ 1,500.00			\$	1,500.00	192,000
LA Times								
Lighthouse Fixed Position - Hot Property Page	Lighthouse Fixed Position - Hot Property Page	Bonus						
Ocean Home								
Facebook/Instagram Ad	Facebook/Instagram Ad	\$ 1,400.00)			\$	1,400.00	43,400
Robbreport.com								
Robbreport.com	Featured Listing Carousel - 1 Property	\$ 1,350.00)			\$	1,350.00	6,000
Robbreport.com	Luxury Property Listings - Manual 1 Listing		\$ 450.00			\$	450.00	
WSJ.com								
Mansion Global Homepage Hero	Shared Banner	\$ 650.00	\$ 650.00			\$	1,300.00	328,000

Proposed Schedule, Pricing & Reach 2024

PLAN 1 CONTINUE

Print							
Financial Times							
Financial Times	Property Spot	\$ 750.00			\$	750.00	210,457
The Los Angeles Times							
The Los Angeles Times	Hot Property - listing + digital lighthouse	\$ 425.00			\$	425.00	220,780
The Los Angeles Times	Takeover - Full Page	\$	660.00		\$	660.00	384,000
The New York Times							
The New York Times	Property Spot - Weekday/Saturday	\$ 760.00			\$	760.00	423,111
The New York Times Takeover	Full Page w/ Digital promotion	\$ 750.00 \$	750.00		\$	1,500.00	330,000
Private Air Luxury Homes							
Private Air Luxury Homes	Full Page (includes social media & E-Newsletter)		\$	1,925.00	\$	1,925.00	65,000
Robb Report							
Robb Report	Robb Report Luxury Property Guide		\$	3,500.00	\$	3,500.00	107,000
San Francisco & Silicon Valley							
San Francisco & Silicon Valley	Takeover - Full Page	\$	725.00		\$	725.00	36,500
The Wall Street Journal							
The Wall Street Journal - National	Property Spot w/ Digital Featured Property Upgrade	\$ 795.00 \$	795.00		\$	1,590.00	1,288,848
The Wall Street Journal							
Mansion Global Experience Luxury	Weekend Property insert				\$ 980.00 \$	980.00	100,000
TOTAL					\$	29,925.00	4,871,596

TOTAL
*After 6 months the Impressions Program may be adjusted after evaluation of budget and strategy
Pricing Subject to Change